Swineshead

2011 Census

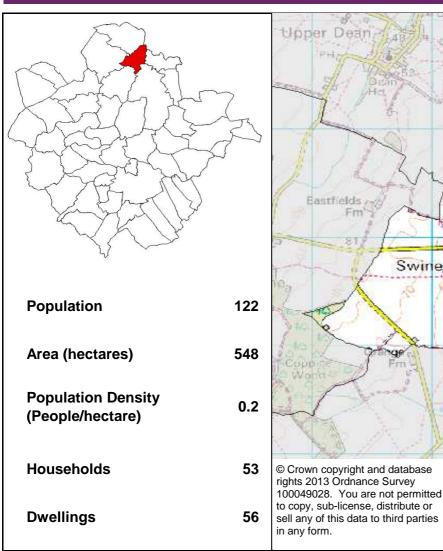
October 2013

Swineshead

Coldham Lodge



Parish Profile



Located in the north of Bedford Borough, Swineshead has a much older age profile than the Borough with just 11% of residents aged 0-15, the second lowest of all parishes, and 59% aged over 50. There are few non-White British residents (1%). NB: Percentages in this Profile are based on very small numbers.

The level of one-person households (17%), mainly pensioners, is below the average for rural parishes. Swineshead has high home ownership (83%) with 6% of households renting from social landlords and 11% renting privately. Detached houses form 79% of all dwellings, with the remainder being semidetached, and 57% of homes are heated by oil. The proportion of residents who provide unpaid care (19%) is the highest of all parishes.

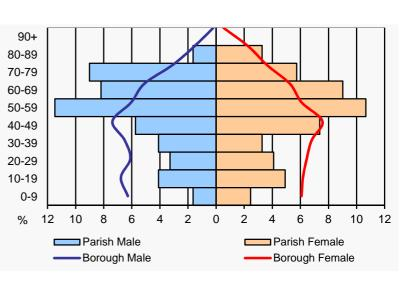
Self-employment (18%) is high and employment as managers, directors and in professional occupations (40%) exceeds the average for all parishes. Levels of working from home (19%) are extremely high. The proportion of residents aged 16+ with degree-level qualifications (50%) is also very high, and only 16% have no qualifications.

Only 6% of households do not have a car, 45% have 2 cars, and the proportion with 3 or more cars (32%) is the highest of all parishes. While most people travel to work by car (64%), 11% of those in employment walk to work, which is the highest of all rural parishes.



ddie Lodge uildings

Ago	Parish		Borough
Age	No.	%	%
0-4	2	1.6	6.4
5-15	11	9.0	13.7
16-17	1	0.8	2.7
18-29	11	9.0	15.1
30-39	9	7.4	13.3
40-49	16	13.1	14.9
50-64	39	32.0	18.1
65-74	21	17.2	8.1
75-84	12	9.8	5.5
85+	0	0.0	2.2
Total	122	100	100



Ethnioity	Pari	ish	Borough	Porich (%)
Ethnicity	No.	%	%	Parish (%)
White British	121	99.2	71.5	99.2
White Other	0	0.0	9.1	0.0
Mixed/Multiple	1	0.8	3.4	0.8
Asian/Asian British	0	0.0	11.4	0.0
Black/Black British	0	0.0	3.9	0.0
Other	0	0.0	0.7	0.0

Top 3 Countries of Birth in the	Pari	ish	Top 3 Main Languages in the	Pari	sh
Parish (excl. UK)	No.	%	Parish (excl. English)	No.	%
None	0	0.0	None	0	0.0
None	0	0.0	None	0	0.0
None	0	0.0	None	0	0.0

Policion or Policf	Pari	sh	Borough	Parish (%)
Religion or Belief	No.	%	%	FailSi (70)
Christian	77	63.1	59.3	63.1
Other Religion	0	0.0	10.5	0.0
No Religion	33	27.0	23.6	27.0
Not Stated	12	9.8	6.6	9.8

Marital & Civil	Pari	ish	Borough	Parish (%)
Partnership Status 16+	No.	%	%	Falisii (76)
Single	23	21.1	31.9	21.1
Married	77	70.6	49.2	70.6
Civil Partnership	0	0.0	0.2	0.0
Separated/Divorced	6	5.5	12.0	5.5
Widowed	3	2.8	6.7	2.8

Sources: ONS 2011 Census Tables: PP05/06 Usual Resident Population by Five-Year Age Group (Male/Female); QS103 Age by Single Year; QS201 Ethnic Group; QS203 Country of Birth; QS204 Main Language; QS208 Religon; KS103 Marital & Civil Partnership Status (Single = Never Married). ©Crown Copyright 2013.

Housing & Households

Household	Paris	sh E	Borough	Household	Pari	sh	Borough
Composition	No.	%	%	Composition	No.	%	%
1 Person: Pensioner	6	11.3	11.9	Lone Parent: With DC	2	3.8	7.6
1 Person: Other	3	5.7	16.9	Lone Parent: No DC	3	5.7	3.4
Couple: With DC	9	17.0	20.9	Couple: Both 65+	9	17.0	8.2
Couple: No DC	21	39.6	23.5	Other	0	0.0	7.5
DC (Dependent Children) = Age full time education	d 0-15 an	d/or ageo	d 16-18 if in	All Households	53	100	100
Accommodation Type	Pa	rish	Borough	Parie	h (%)		
Accommodation Type	No.	%	%	Falls	11 (/0)		
Detached	44	78.6	27.4			78.	6
Semi-Detached	12	21.4	32.2	21.4			
Terrace	0	0.0	21.9	0.0			
Flat	0	0.0	17.6	0.0			
Caravan/Mobile	0	0.0	0.9	0.0			
Household Tenure		rish	Borough	Paris	h (%)		
	No.	%			. ,		
Owned	44	83.0					33.0
Social Rented	3	5.7		5.7			
Private Rented	6	11.3	17.2	11.3			
	De		Deveueb				
Central Heating		rish %	Borough %	Paris	h (%)		
Nono	No.			- 20			
None	2			3.8			
Gas	4	7.5		7.5			
Electric		-		13.2			50.0
Oil Salid Eucl	30	56.6					56.6
Solid Fuel	3			5.7			
2+ Types/Other	7	13.2	5.6	13.2			

Health

General Health	Pari	sh	Borough	Disability & Unpaid Parish		sh	Borough
General Health	No.	%	%	Carers	No.	%	%
Very Good	60	49.2	46.9	Long Term Illness/Disat	oility		
Good	41	33.6	36.0	Limited a Lot*	3	2.5	7.1
Fair	18	14.8	12.6	Limited a Little*	16	13.1	8.9
Bad	3	2.5	3.6	Unpaid Carers			
Very Bad	0	0.0	1.0	1-49 hours per week	22	18.0	8.2
*				50+ hours per week	1	0.8	2.0
* = Day-to-day activities							

Sources: ONS 2011 Census Tables: QS113 Household Composition - Households; KS401 Households; Dwellings, Household Spaces and Accommodation Type (based on household spaces); QS405 Tenure - Households (Private Rent includes Living Rent Free); QS415 Central Heating; QS302 General Health; QS303 Long Term Health Problem or Disability; QS301 Provision of Unpaid Care. ©Crown Copyright 2013.

Economic Activity

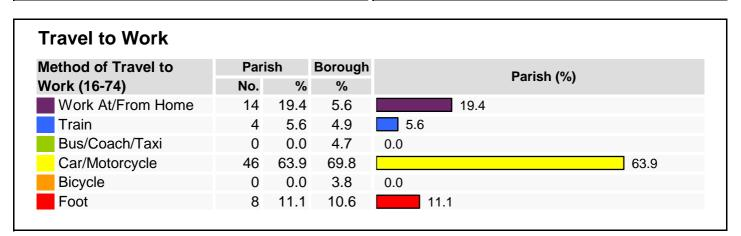
Economic Activity	Pari	sh	Borough	Economic Activity	Pari	sh	Borough
(16-74)	No.	%	%	(16-74)	No.	%	%
Active	72	74.2	71.9	Inactive	25	25.8	28.1
FT Employee	32	33.0	40.4	Retired	19	19.6	12.8
PT Employee	19	19.6	13.9	Student	0	0.0	5.5
Self-Employed	17	17.5	9.5	Looking After Home	3	3.1	4.3
Unemployed	0	0.0	4.4	Sick/Disabled	0	0.0	3.3
Full-Time Student	4	4.1	3.6	Other	3	3.1	2.3
O compation (16.74)					Pari	sh	Borough
Occupation (16-74)					No.	%	%
Managers, Directors & Se	nior Offi	cials, l	Profession	al Occupations	29	40.3	29.0
Associate Professional &	Technic	al Occ	upations		8	11.1	12.3
Skilled Trades						8.3	11.0
Administrative & Secretarial Occupations						12.5	11.2
Caring, Leisure & Other S	ervices,	Sales	& Custom	er Service	12	16.7	17.2

Caring, Leisure & Other Services, Sales & Customer Service Process, Plant & Machine Operatives, Elementary Occupations

	Highest	Level	Qualification
--	----------------	-------	---------------

Highest Level	Pari	sh	Borough	Cars/Vans in	Pari	sh	Boroug
Qualification (16+)	No.	%	%	Household	No.	%	%
Level 4+ (Degree)	55	50.5	28.1	No Cars	3	5.7	20.6
Level 3 (A Level)	15	13.8	11.8	1 Car	9	17.0	41.8
Apprenticeship	0	0.0	3.9	2 Cars	24	45.3	28.3
Level 1 or 2 (GCSE)	20	18.3	29.0	3 Cars	12	22.6	6.8
Other	1	0.9	6.8	4+ Cars	5	9.4	2.6
No Qualifications	18	16.5	20.4	Total Cars in Parish	116	-	-

Car Ownership



Sources: ONS 2011 Census Tables: QS601 Economic Activity; QS606 Occupation; QS501 Highest Level of Qualification Gained; QS416 Car or Van Availability; QS701 Method of Travel to Work. ©Crown Copyright 2013.

Notes: This profile is based upon 2011 Census data from the Office for National Statistics. © Crown Copyright 2013. ONS has swapped some records to ensure that no details of any individual or household are revealed. This may affect the accuracy of the data, particularly small numbers.

Compiled by: Community Intelligence Team, Corporate Policy, Bedford Borough Council. Contact: intelligence@bedford.gov.uk www.bedford.gov.uk/intelligence Tel: (01234) 228079

8

11.1

19.3