# Cardington

## 2011 Census

October 2013



Villington

Middle

Minord Fr

The Gable

AI

Copie

Wate

End

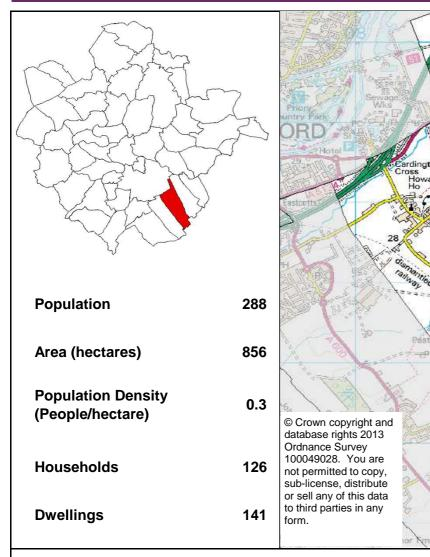
Chapel

Minat

Cardington

Em

### Parish Profile



Located in the south east of Bedford Borough, Cardington has a much older age profile than the Borough with 50% of residents aged over 50, including 25% aged over 65. The proportion of non-White British residents (3%) is among the lowest of all parishes.

There is a high proportion of one-person households (29%), mainly pensioners. Cardington has the lowest home ownership rates (39%) of all parishes, with 16% of households renting from social landlords and 45% renting privately. Most houses are detached (45%) or semi-detached (30%), though almost a quarter of homes are terraced.

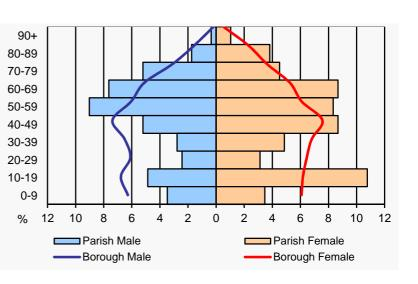
Employment as managers, directors and in professional occupations (27%) is among the lowest of all parishes. Self employment (18%) and employment in skilled trades (12%) are both high.

The proportion of residents holding degree-level qualifications (28%) is well below the average for rural parishes, and a high proportion (25%) of residents aged 16+ have no qualifications, though this is partly a reflection of Cardington's older age profile.

The level of households without a car (17%) is the highest of all parishes. Commuting by train (3%) is low, two-thirds travel to work by car, 16% work from home, and 8% cycle or walk to work.



٨٩٥	Par	Borough	
Age	No.	%	%
0-4	5	1.7	6.4
5-15	49	17.0	13.7
16-17	9	3.1	2.7
18-29	18	6.3	15.1
30-39	22	7.6	13.3
40-49	40	13.9	14.9
50-64	74	25.7	18.1
65-74	48	16.7	8.1
75-84	12	4.2	5.5
85+	11	3.8	2.2
Total	288	100	100



Ethnicity	Parish		Borough	Parish (%)
Ethnicity	No.	%	%	Parish (%)
White British	279	96.9	71.5	96.9
White Other	9	3.1	9.1	3.1
Mixed/Multiple	0	0.0	3.4	0.0
Asian/Asian British	0	0.0	11.4	0.0
Black/Black British	0	0.0	3.9	0.0
Other	0	0.0	0.7	0.0

Top 3 Countries of Birth in the	Pari	ish	Top 3 Main Languages in the	Pari	ish
Parish (excl. UK)	No.	%	Parish (excl. English)	No.	%
Germany	5	1.7	Hungarian	1	0.4
South America	2	0.7	None	0	0.0
United States	2	0.7	None	0	0.0

Religion or Belief	Parish		Borough	Parish (%)
Religion of Beller	No.	%	%	Falisi (76)
Christian	198	68.8	59.3	68.8
Other Religion	0	0.0	10.5	0.0
No Religion	71	24.7	23.6	24.7
Not Stated	19	6.6	6.6	6.6

Marital & Civil	Pari	sh	Borough	Parish (%)
Partnership Status 16+	No.	%	%	Parisi (%)
Single	49	20.9	31.9	20.9
Married	126	53.8	49.2	53.8
Civil Partnership	0	0.0	0.2	0.0
Separated/Divorced	27	11.5	12.0	11.5
Widowed	32	13.7	6.7	13.7

Sources: ONS 2011 Census Tables: PP05/06 Usual Resident Population by Five-Year Age Group (Male/Female); QS103 Age by Single Year; QS201 Ethnic Group; QS203 Country of Birth; QS204 Main Language; QS208 Religon; KS103 Marital & Civil Partnership Status (Single = Never Married). ©Crown Copyright 2013.

### Housing & Households

Household	Paris	sh E	Borough	Household	Pari	sh	Borough
Composition	No.	%	%	Composition	No.	%	%
1 Person: Pensioner	26	20.6	11.9	Lone Parent: With DC	6	4.8	7.6
1 Person: Other	10	7.9	16.9	Lone Parent: No DC	3	2.4	3.4
Couple: With DC	21	16.7	20.9	Couple: Both 65+	16	12.7	8.2
Couple: No DC	37	29.4	23.5	Other	7	5.6	7.5
DC (Dependent Children) = Agen full time education	d 0-15 an	d/or ageo	d 16-18 if in	All Households	126	100	100
Accommodation Type	Pa	rish	Borough	Parish (%)			
Accommodation Type	No.	%	%	1 0115	11 ( 70)		
Detached	63	44.7	27.4			44.7	
Semi-Detached	43	30.5	32.2	3	80.5		
Terrace	33	23.4	21.9	23.4			
Flat	2	1.4	17.6	1.4			
Caravan/Mobile	0	0.0	0.9	0.0			
Household Tenure	Pa	rish	Borough	Paris	h (%)		
	No.	%		1 413	11 ( 70)		
Owned	49	38.9	66.8		38.	9	
Social Rented	20	15.9	16.1	15.9			
Private Rented	57	45.2	17.2			45.2	
Central Heating	Pa	rish	Borough	Paris	h (%)		
Central Heating	No.	%	%		11 ( 70)		
None	5	4.0	2.0	4.0			
Gas	17	13.5	77.2	13.5			
Electric	27	21.4	9.5	21.4			
Oil	56	44.4	5.1				44.4
Solid Fuel	11	8.7	0.6	8.7			
2+ Types/Other	10	7.9	5.6	7.9			

#### Health

Concret Health	Parish		Borough	Disability & Unpaid	Parish		Borough
General Health	No.	%	%	Carers	No.	%	%
Very Good	134	46.5	46.9	Long Term Illness/Disat	oility		
Good	105	36.5	36.0	Limited a Lot*	18	6.3	7.1
Fair	38	13.2	12.6	Limited a Little*	30	10.4	8.9
Bad	11	3.8	3.6	Unpaid Carers			
Very Bad	0	0.0	1.0	1-49 hours per week	32	11.1	8.2
* Davida davida di dia				50+ hours per week	4	1.4	2.0
* = Day-to-day activities							

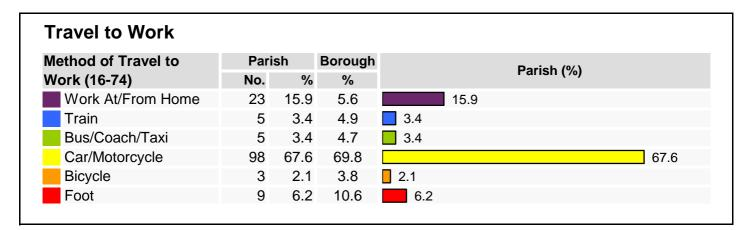
Sources: ONS 2011 Census Tables: QS113 Household Composition - Households; KS401 Households; Dwellings, Household Spaces and Accommodation Type (based on household spaces); QS405 Tenure - Households (Private Rent includes Living Rent Free); QS415 Central Heating; QS302 General Health; QS303 Long Term Health Problem or Disability; QS301 Provision of Unpaid Care. ©Crown Copyright 2013.

### **Economic Activity**

Economic Activity	Pari	sh	Borough	Economic Activity	Parish		Borough
(16-74)	No.	%	%	(16-74)	No.	%	%
Active	148	70.1	71.9	Inactive	63	29.9	28.1
FT Employee	70	33.2	40.4	Retired	40	19.0	12.8
PT Employee	32	15.2	13.9	Student	9	4.3	5.5
Self-Employed	37	17.5	9.5	Looking After Home	4	1.9	4.3
Unemployed	3	1.4	4.4	Sick/Disabled	5	2.4	3.3
Full-Time Student	6	2.8	3.6	Other	5	2.4	2.3
						sh	Borough
Occupation (16-74)					No.	%	%
Managers, Directors & Senior Officials, Professional Occupations							
Managers, Directors & Se	enior Off	icials, l	Profession	al Occupations	39	26.9	29.0
Managers, Directors & Se Associate Professional &		•		al Occupations	39 22	26.9 15.2	29.0 12.3
		•		al Occupations			
Associate Professional &	Technic	al Occ	upations	al Occupations	22	15.2	12.3
Associate Professional & Skilled Trades	Technic ial Occu	al Occ	upations s		22 18	15.2 12.4	12.3 11.0

Highest Level Qualification				Car Ownership			
Highest Level	Pari	sh	Borough	Cars/Vans in	Par	ish	Borough
Qualification (16+)	No.	%	%	Household	No.	%	%
Level 4+ (Degree)	66	28.2	28.1	No Cars	21	16.7	20.6
Level 3 (A Level)	15	6.4	11.8	1 Car	42	33.3	41.8
Apprenticeship	8	3.4	3.9	2 Cars	47	37.3	28.3
Level 1 or 2 (GCSE)	76	32.5	29.0	3 Cars	9	7.1	6.8
Other	11	4.7	6.8	4+ Cars	7	5.6	2.6
No Qualifications	58	24.8	20.4	Total Cars in Parish	202	-	-

Process, Plant & Machine Operatives, Elementary Occupations



Sources: ONS 2011 Census Tables: QS601 Economic Activity; QS606 Occupation; QS501 Highest Level of Qualification Gained; QS416 Car or Van Availability; QS701 Method of Travel to Work. ©Crown Copyright 2013.

**Notes:** This profile is based upon 2011 Census data from the Office for National Statistics. © Crown Copyright 2013. ONS has swapped some records to ensure that no details of any individual or household are revealed. This may affect the accuracy of the data, particularly small numbers.

**Compiled by:** Community Intelligence Team, Corporate Policy, Bedford Borough Council. Contact: intelligence@bedford.gov.uk www.bedford.gov.uk/intelligence Tel: (01234) 228079

26 17.9 19.3